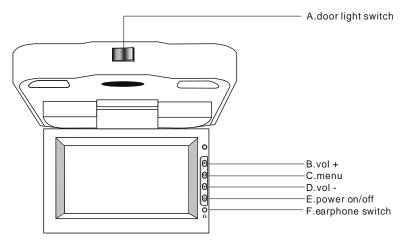
No.1 Quality

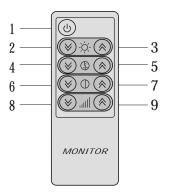


Panel

A.Turn on the door light C.Active the menu E.LCD On/Off

B.Positive adjustment D.Negative adjustment F.Earphone jack

Remote control



1.Power On/Off 2.Brightness -3.Brightness + 4.Colour -5.Colour + 6.Contrast -7.Contrast + 8.Volume -9.Volume +

Contents and specifications can be subjected to change without prior notice.

Specifications

7.2inch
NTSC
DC12V+/-10%,<700mA
Composition Video signal
0 ℃ ~+45℃
-10℃~+80℃
Color LCD
640×840
Cold Cathode Filament Tube

Cautions

- Never connect the car adaptor to cigarette lighters for such as trucks or buses which use 24VDC power.
- Do not expose the monitor to high humidity,dust,steam,oily smoke, direct sunlight etc..
- For your safety, turn power OFF when not in use and unplug the adaptor.
- Never attempt your own maintenance. Consult your TV dealer or the company.
- \succ Avoid dropping and strong impact.
- For your safety, the driver should not watch the TV or operate the controls while driving.

Accessories

1×monitor

1×Remote controller

1×instruction manual

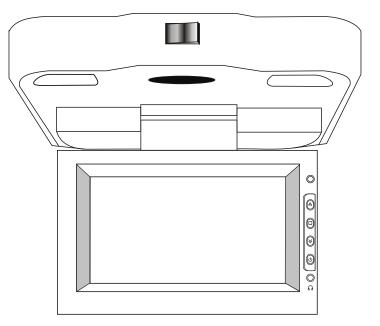
WARNING:

DO NOT WATCH T.V. WHILE VEHICLE IN MOTION IT CAN BE HAZARDOUS

Serial number: _____



7.2" ROOF MOUNTTFT LCD MONITOR





www.pyramidcaraudio.com

